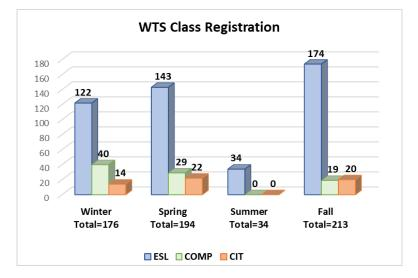
### Welcoming the Stranger 2022 Impact Report

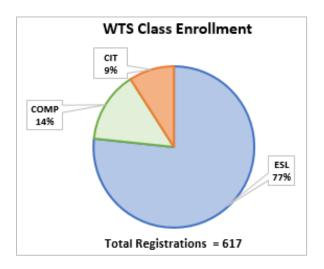
# **Student and Class Registrations**

- Winter: 140 unique students registered for 40 classes
- **Spring**: 152 unique students registered for 45classes
- Summer: 34 unique students registered for 7 classes
- Fall: 175 unique students registered for 37 classes
- **Total**, 340 unique students registered for classes during 2022



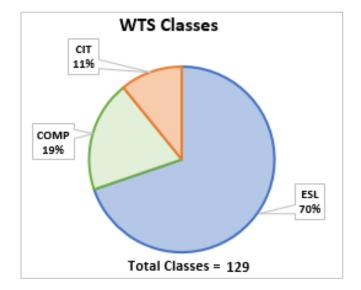
# Class Enrollment

- 617 class enrollments by 340 unique students
- 473 enrollments in ESL classes to increase English language proficiency
- 88 enrollments in computer classes to gain technical skills and knowledge
- 56 enrollments in citizenship preparation classes to learn more about U.S. civics and to gain U.S citizenship
- 10 of the WTS students gained their U.S. citizenship



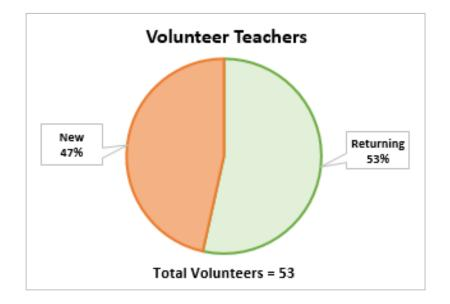
#### Classes

- A total of 129 classes
- 90 ESL classes
- 25 Computer classes
- 14 Citizenship preparation classes



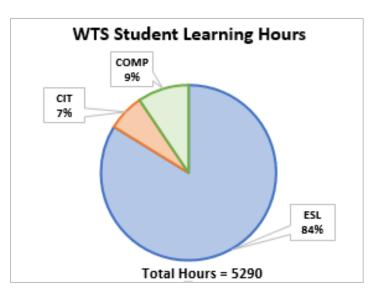
### **Volunteer Teachers**

- A total of 53 volunteers taught one or more classes
- 33 were returning volunteers
- 20 were new to the program
- A total of 1,749 instructional hours



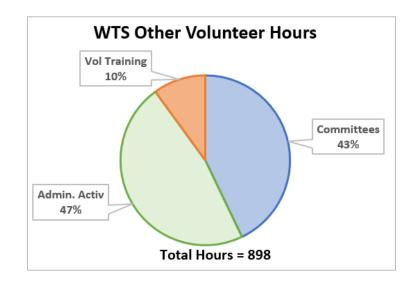
#### **Student Learning Hours**

- In total, students received 5,290 hours of instruction
- 4,432 student hours in ESL classes
- 500 student hours in computer classes
- 358 student hours in citizenship classes



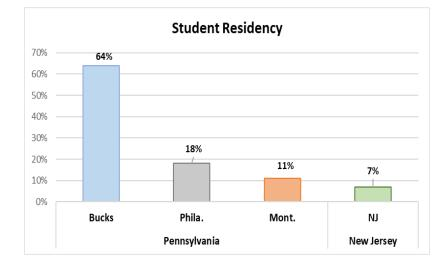
### **Other Volunteer Hours**

- Volunteers dedicated over 898 hours of service
- Volunteers contributed time to committees (Strategic Planning; Technology; Curriculum; and Marketing/Development), administrative activities, and training

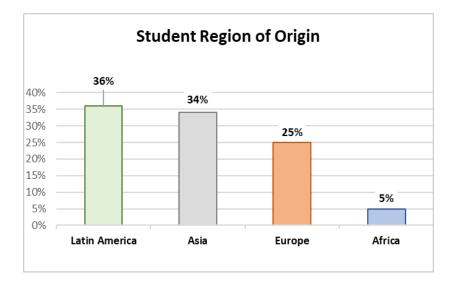


#### Student Residency and Regions of Origin

- 93% of our students reside in Eastern Pennsylvania (64% Bucks County, 18% Philadelphia County, and 11% Montgomery County)
- 7% reside in Burlington, Mercer and Hunterdon Counties in New Jersey

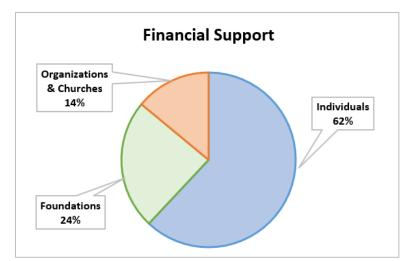


- During 2022, our students came from 53 different countries.
- 36% from Latin America (Mexico, Central and South America)
- 34% from Asia (exclusive of Russia)
- 25% from Europe (including all of Russia)
- 5% from Africa



# **Financial Support**

- 157 individuals, 12 organizations, 6 foundations and 6 churches financially supported our work
- 62% of our budget comes from individuals
- 24 % comes from foundation grants and
- 14% comes from other organizations, including churches



# Outreach

- Numerous families connected to resources for housing, food, financial assistantace and education
- WTS made four presentations to community groups interested in knowing more about our work and our students

# Partnership

• Partnerships with more than 69 other not-for-profits involved with immigrants and immigrant rights, including Pennsylvania Immigration and Citizenship Coalition (PICC), PA is Ready, Hebrew Immigrant Aid Society (HIAS), and Immigrant Rights Action Group (IRAG)

#### We are grateful to the foundations that help make our programs possible:

- Alfred & Mary Douty Family Foundation
- Connelly Family Foundation
- Dollar General Literacy Foundation
- Genuardi Family Foundation
- Van Aken Family Foundation
- William Penn Bank Community Foundation

# We are thankful to the partners who provide free sites for our in-person classes:

- Centenary United Methodist Church in Lambertville
- Langhorne United Methodist Church
- Morrisville United Methodist Church
- St. John the Evangelist Catholic Church in Morrisville
- Salem United Church of Christ in Doylestown
- Southampton Friends Meetinghouse

We could not do our work without the many individuals, churches and other organizations that help to underwrite our programs and keep them available and free to our students.

# Thank you!